

# 4th ICP Network Symposium Physiological and Functional MRI of the Brain: Emerging Techniques and Clinical Applications

September 13-15, 2019

Chevy Chase Bank Conference Center The Sheikh Zayed Tower The Johns Hopkins Hospital Baltimore, Maryland

This activity has been approved for *AMA PRA Category 1 Credits*™.

#### **DESCRIPTION**

This symposium will discuss recent advances in physiological and functional MRI techniques, challenges and limitations, and their applications in basic and clinical neuroscience.

#### WHO SHOULD ATTEND

This activity is intended for scientists and clinicians interested in MRI imaging techniques for brain function, physiology and diseases.

## **OBJECTIVES**

After attending this activity, the participant will demonstrate the ability to:

- List typical brain physiological and functional parameters that can be obtained with advanced MRI.
- Describe available approaches to measure brain blood supply using MRI and their potential strengths and limitations.
- Explain techniques to probe brain function, both under resting-state and under a task.
- Outline MRI techniques to probe molecular properties of the brain.
- Illustrate clinical applications of physiological and functional MRI techniques.

#### ACCREDITATION STATEMENT

The Johns Hopkins University School of Medicine is accredited by the Accreditation Council for Continuing Medical Education (ACCME) to provide continuing medical education for physicians.



# **CREDIT DESIGNATION STATEMENT**

The Johns Hopkins University School of Medicine designates this live activity for a maximum of 9.5 *AMA PRA Category 1 Credits* $^{\text{M}}$ . Physicians should claim only the credit commensurate with the extent of their participation in the activity.

## **OTHER CREDITS**

The Johns Hopkins University has approved this activity for 9.5 **contact hours for non-physicians.** 



#### POLICY ON SPEAKER AND PROVIDER DISCLOSURE

It is the policy of the Johns Hopkins University School of Medicine that the speaker and provider globally disclose conflicts of interest. The Johns Hopkins University School of Medicine OCME has established policies in place that will identify and resolve conflicts of interest prior to this educational activity. Detailed disclosure will be made prior to presentation of the education.

# GENERAL INFORMATION REGISTRATION

September 13, 2019 • 8:00 a.m. – 8:30 a.m.

#### LOCATION

Chevy Chase Bank Conference Center The Sheikh Zayed Tower The Johns Hopkins Hospital 1800 Orleans Street, Main Level Baltimore, Maryland 21287

The Sheikh Zayed Tower is located on Orleans Street between Broadway and Wolfe Streets. Directions and campus parking information are available on our website under the Contact Us tab at <a href="https://HopkinsCME.cloud-cme.com">https://HopkinsCME.cloud-cme.com</a>. The closest garage is the Orleans Street Garage, which is located on Orleans Street (Route 40) between Wolfe Street and Broadway. Handicapped parking is also available in the McElderry Street Garage. Johns Hopkins is smoke free.

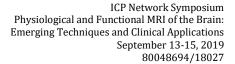
#### FEES

Register Online: <a href="https://hopkinscme.cloud-cme.com/aph.aspx?P=5&EID=18027">https://hopkinscme.cloud-cme.com/aph.aspx?P=5&EID=18027</a>

Methods of Payment: We require full payment prior to the start of the activity. On-site payments by credit card only. The registration fee includes continental breakfasts, refreshment breaks, lunches, and one dinner.

Faculty/Physicians/Scientists/Staff\$300
Residents/Fellows/Students/Postdocs/Other Trainees\$100

You will receive a confirmation by e-mail. If you have not received it by September 7, 2019, call (410) 502-9636 to confirm that you are registered. A transcript of attendance will be available upon attestation of your credit hours and submission of the post activity online evaluation. The Johns Hopkins University reserves the right to cancel or postpone any activity due to unforeseen circumstances. In this event, the University will refund the registration fee but is not responsible for travel expenses. Additionally, we reserve the right to change the venue to a comparable venue. Under such circumstances registrants will be notified as soon as possible.





#### LATE FEE AND REFUND POLICY

A \$50 late fee applies to registrations received after 5:00 p.m. ET on September 7, 2019. A handling fee of \$50 will be deducted for cancellation. Refund requests must be received by fax or mail by September 7, 2019. No refunds will be made thereafter. Transfer of registration to another Johns Hopkins activity in lieu of cancellation is not possible.

#### HOTEL AND TRAVEL INFORMAITON

Residence Inn Baltimore at the Johns Hopkins Medical Campus Phone: (443) 524-8400 800 North Wolfe Street Baltimore, Maryland 21205

# **HOTEL RESERVATION CUT-OFF DATE: August 13, 2019**

The Residence Inn Baltimore is located on the Johns Hopkins Medical Campus. Make your reservation by clicking <a href="https://licen.com/here">here</a> or call the hotel directly and specify that you are attending the **Johns Hopkins ICP Network Symposium** to receive the special group rate of \$149.00 for one bedroom king suite, plus tax. On-site parking is available at the hotel at an additional charge. Check-in time is 4:00 p.m. Check-out time is 12:00 p.m.

#### **SOCIAL EVENT**

A dinner for registrants and faculty will be held at the Residence Inn Baltimore at the Johns Hopkins Medical Campus on Friday, September 13, 2019 from 6:00 p.m. – 8:00 p.m. Please indicate your attendance on the registration form.

#### HOW TO OBTAIN CREDIT

Post activity, an online evaluation will be available to attendees to evaluate the activity and individual presentations and to identify future educational needs. Upon completion of the evaluation, the learner must attest to the number of hours in attendance. Credits earned will be added to the learner's transcript and immediately available for print. The last day to access the evaluation and attest to your credits is **October 30, 2019**.

An outcome survey will be sent to all physician attendees within two months post activity to assist us in determining what impact this activity had on the learner's practice.

#### **EMERGENCY CALLS**

On September 13-15, 2019, direct emergency calls to the Hopkins registration desk, (443) 287-5426. Messages will be posted for participants.

# **AMERICANS WITH DISABILITIES ACT**

The Johns Hopkins University School of Medicine fully complies with the legal requirements of the ADA and the rules and regulations thereof. *Please notify us if you have any special needs.* 



## **SYLLABUS**

The syllabus will be accessible online and via your mobile device in the CloudCME App prior to the activity. All registrants will receive a program and paper for note-taking.

## TO REGISTER OR FOR FURTHER INFORMAITON

Register Online https://hopkinscme.cloud-cme.com	n/aph.aspx?P=5&EID=18027
Register by Phone	(410) 502-9636
Register by Fax	(866) 510-7088
Confirmation/Certificates/Transcripts	(410) 502-9636
General Information	(410) 955-2959
E-mail the Office of CME	cmenet@jhmi.edu

Follow us on Twitter: http://twitter.com/HopkinsCME Facebook: http://www.facebook.com/HopkinsCME

Check out our mobile app CloudCME. Organization Code: HopkinsCME



For website and CloudCME mobile app technical difficulties, email: <a href="mailto:cmetechsupport@jhmi.edu">cmetechsupport@jhmi.edu</a>

For general information, please visit the activity webpage at <a href="https://hopkinscme.cloud-cme.com/aph.aspx?P=5&EID=18027">https://hopkinscme.cloud-cme.com/aph.aspx?P=5&EID=18027</a>



#### **SPEAKERS**

## **ACTIVITY DIRECTOR**

#### Hanzhang Lu, PhD

Professor of Radiology and Radiological Science Johns Hopkins University School of Medicine

## **JOHNS HOPKINS SPEAKERS**

# Jun Hua, PhD

Associate Professor of Radiology Kennedy Krieger Institute

#### Peiying Liu, PhD

Assistant Professor of Radiology and Radiological Science Johns Hopkins University School of Medicine

## Jiadi Xu, PhD

Assistant Professor of Radiology Kennedy Krieger Institute

#### Peter Van Zijl, PhD

Professor of Radiology and Radiological Science Director, F.M. Kirby Research Center Johns Hopkins University School of Medicine

#### **GUEST SPEAKERS**

#### John Detre, MD

Professor of Neurology and Radiology Director of the Center for Functional Neuroimaging in the Department of Radiology, Vice Chair for Research in Neurology University of Pennsylvania Perelman School of Medicine

#### Bruce Pike, PhD


Professor of Radiology and Clinical Neuroscience CAIP Chair in Healthy Brain Aging Head of Image Science Hotchkiss Brain Institute University of Calgary

## Nicholas Blockley, PhD

Assistant Professor of Physiology School of Life Sciences University of Nottingham

## Manus Donahue, PhD

Associate Professor of Radiology, Neurology, Psychiatry, and Physics Vanderbilt University





## Peter Bandettini, PhD

Principal Investigator Chief of Section on Functional Imaging Methods Director of FMRI Core Facility NIMH, NIH

## Molly Bright, PhD

Assistant Professor of Physical Therapy, Human Movement Sciences and Biomedical Engineering
Feinberg School of Medicine
Northwestern University

# Kevin Murphy, PhD

Wellcome Trust Senior Research Fellow Head of Brain Imaging Group School of Physics and Astronomy Cardiff University

## Dan Bulte, PhD

Associate Professor of Engineering Science The Institute of Biomedical Engineering University of Oxford

## Jean Chen, PhD

Senior Scientist, Associate Professor of Medical Biophysics Rotman Research Institute Baycrest Health Sciences

## Richard Hoge, PhD

Associate Professor of Neurology and Neurosurgery Director of the Human Magnetic Resonance (MRI) Program Montreal Neurological Institute and Hospital

## Yulin Ge, MD


Professor of Radiology New York University School of Medicine

#### Larry Wald, PhD

Professor of Radiology Director, MGH NMR Core, Martinos Center Harvard Medical School

# David Feinberg, PhD

Adjunct Professor of Neuroscience President of Advanced MRI Technologies University of California Berkeley





## Jack Wells, PhD

Principle Investigator Sir Henry Dale Wellcome Trust/ Royal Society Research Fellow Centre for Advanced Biomedical Imaging University College London

# Danny Wang, PhD

Professor of Neurology and Radiology Director of Imaging Technology Innovation Keck School of Medicine University of Southern California

## Felix Wehrli, PhD

Professor of Radiologic Science, Biochemistry and Biophysics University of Pennsylvania Perelman School of Medicine

# John Wood, MD, PhD

Professor of Pediatrics and Radiology, Divisions of Pediatric Cardiology and Radiology, Keck School of Medicine, University of Southern California

# Ze Wang, PhD

Associate Professor of Radiology Director of the MRI Lab Lewis Katz School of Medicine Temple University



# PROGRAM Friday, September 13, 2019

8:00-8:30 a.m.	Registration and Breakfast			
Opening Session				
8:30-8:45 a.m.	Hanzhang Lu, PhD Karen Horton, MD	Welcome and Conference Goals		
Session 1: Perfus	ion and Permeability			
8:45-9:05 a.m.	John Detre, MD	Recent Progress in Arterial Spin Labeling (ASL) MRI		
9:05-9:25 a.m.	Danny Wang, PhD	Contrast Agent and Non-Contrast Agent Imaging of Blood-Brain Barrier (BBB) Permeability		
9:25-9:45 a.m.	Jun Hua, PhD	MRI Techniques for Cerebral Blood Volume (CBV) Mapping		
9:45-10:30 a.m.	Proffered Talks*			
10:30-10:45 a.m.	Refreshment Break			
Session 2: Oxyger	nation and Metabolism			
10:45-11:05 a.m.	Felix Wehrli, PhD	Quantification of Cerebral Oxygen Consumption		
11:05-11:25 a.m.	John Wood, MD, PhD	Oxygenation and Metabolism in Sickle Cell Disease (SCD)		
11:25-11:45 a.m.	Bruce Pike, PhD	BOLD Response to Hyperoxia Challenge		
11:45-12:30 p.m.	Proffered Talks*			
12:30-1:00 p.m.	Lunch			
1:00-3:00 p.m.	Poster Session*			
3:00-4:00 p.m.	Peter Van Zijl, PhD	Keynote Lecture		
4:00-5:00 p.m.	Guided Tour of the MRI Facilities (Hanzhang Lu, Peter van Zijl)			
6:00-8:00 p.m.	Dinner at Residence Inn Baltimore			

<sup>\*</sup> This session is not eligible for AMA PRA Category 1 Credit $^{\text{TM}}$ .



# PROGRAM Saturday, September 14, 2019

8:00-8:30 a.m.	Breakfast				
Session 3: Cerebrovascular Reactivity					
8:30-8:50 a.m.	Nicholas Blockley, PhD	Cerebrovascular Reactivity (CVR) Mapping with Gas Challenges			
8:50-9:10 a.m.	Peiying Liu, PhD	Cerebrovascular Reactivity (CVR) Mapping Without Gas Challenges			
9:10-9:30 a.m.	Manus Donahue, PhD	Applications of Cerebrovascular Reactivity (CVR) in Aging and Brain Diseases			
9:30-10:15 a.m.	Proffered Talks*				
10:15-10:30 a.m.	Refreshment Break				
Session 4: Neurovascular Coupling					
10:30-10:50 a.m.	Peter Bandettini, PhD	Neurovascular Coupling at Laminar Level			
10:50-11:10 a.m.	Molly Bright, PhD	Noise Versus Signal in fMRI Data			
11:10-11:30 a.m.	Kevin Murphy, PhD	Neurovascular Coupling in Advanced Physiology Maneuvers			
11:30-12:15 p.m	Proffered Talks*				
12:15-1:00 p.m.	Lunch				
1:00-3:00 p.m.	Poster session*				
Session 5: Calibra	Session 5: Calibrated fMRI				
3:00-3:20 p.m.	Dan Bulte, PhD	Recent Progress in Calibrated fMRI			
3:20-3:40 p.m.	Jean Chen, PhD	Physiological Considerations and Normalization of Resting-State fMRI			
3:40-4:00 p.m.	Richard Hoge, PhD	Application of Calibrated fMRI in Alzheimer's Disease			
4:00-4:45 p.m.	Proffered Talks*				
4:45-5:00 p.m.	Award Ceremony	Best poster award Best presentation award			

<sup>\*</sup> This session is not eligible for AMA PRA Category 1 Credit $^{\text{TM}}$ .



# PROGRAM Sunday, September 15, 2019

8:00-8:30 a.m.	Breakfast			
Session 6: New Contrast Agents				
8:30-8:50 a.m.	Jiadi Xu, PhD	Glucose-CEST: potentials and challenges		
8:50-9:10 a.m.	Yulin Ge, PhD	Quantitative Susceptibility Mapping of the Cerebral Vasculature Using Ferumoxytol		
9:10-9:30 a.m.	Larry Wald, PhD	Magnetic Particle Imaging (MPI): Potentials for Functional Brain Imaging		
9:30-10:00 a.m.	Refreshment Break			
Session 7: Frontier Techniques				
10:00-10:20 a.m.	David Feinberg, PhD	Next-generation MRI Brain Scanner for High Resolution Imaging of Brain Function		
10:20-10:40 a.m.	Jack Wells, PhD	Novel and Non-Invasive MRI Techniques to Assess Brain Clearance Pathways: Aquaporin-4 Dependent Water Flux Across the Blood Brain Barrier and CSF-ISF Exchange via Perivascular Fluid Movement		
10:40-11:00 a.m.	Ze Wang, PhD	Machine Learning in Physiological MRI		
Closing session				
11:00-11:55 a.m.	Panel Discussion			
11:55-12:10 p.m.	Hanzhang Lu, PhD	Closing Remarks		
12:10 p.m.	Adjourn			